

## Stakeholder Work Group Meeting 3

City of Santa Barbara

February 11, 2022





### Agenda Items

- 1. Roll Call
- 2. New Planning Commission Work Group Member Introduction
- 3. Existing Conditions Memo
- 4. Architectural Style Strategy

Overall Map

Style Sheets

- 5. Project and Schedule Overview
- 6. Next Work Group Meeting

Meeting 4: Topic and Tentative Date

7. Public Comment

### Existing Conditions Memo: Main Topics

# Neighborhood Physical Character (including existing zoning)



#### **Architectural Style**



# Neighborhood Characteristics

**General:** walkable or auto-oriented context, topography, zones

**Streetscape:** frontages, landscaping private + public, sidewalk type and dimensions

**Lots + Parking:** lot dimensions, number of units, parking type, parking location

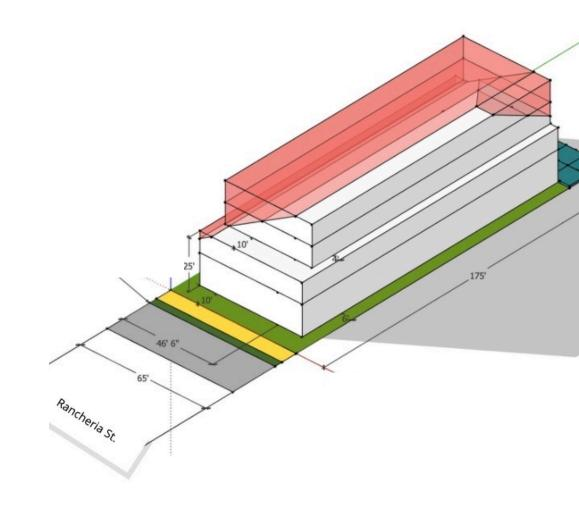
**Buildings:** number of buildings, building type, building scale, building height

# Zoning Envelope Testing

5 sites selected for their variety of neighborhoods, architectural styles, and zoning.

**Max. Zoning Envelope** 

Max. Zoning Envelope Compared with Approved Project



# Architectural Style

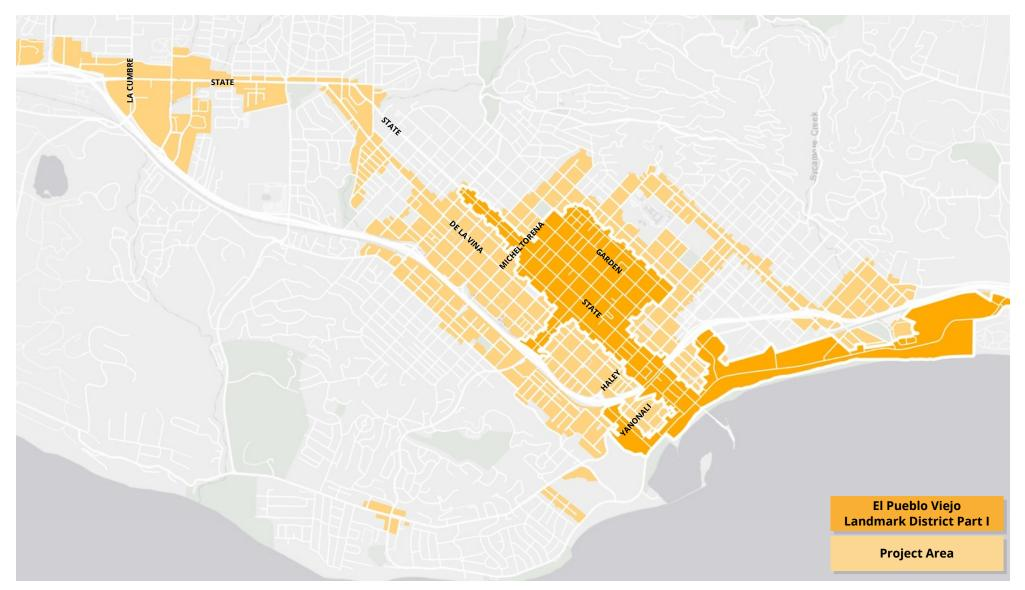
#### **Neighborhood Atlas**

**Style by:** Building Form (Scale), Footprint, Neighborhood

**Donut Diagram** 



### EPV Extents in Project Area



### Santa Barbara Architectural Styles

El Pueblo Viejo Landmark District (per Code)	Brinkerhoff (per Code)  *nearly all existing structures are already designated Structure of Merit, new development extremely unlikely	Lower Riviera Special Design District (per Guidelines) *new structures not required to conform to a particular style but should be compatible
California Adobe	Italianate	American Craftsman
Mission Revival	Eastlake	National Folk
Spanish Colonial Revival	Queen Anne	Spanish Colonial Revival
Monterey	Queen Anne Free Classic	Mission Revival
Italian Mediterranean	Craftsman	American Colonial Revival

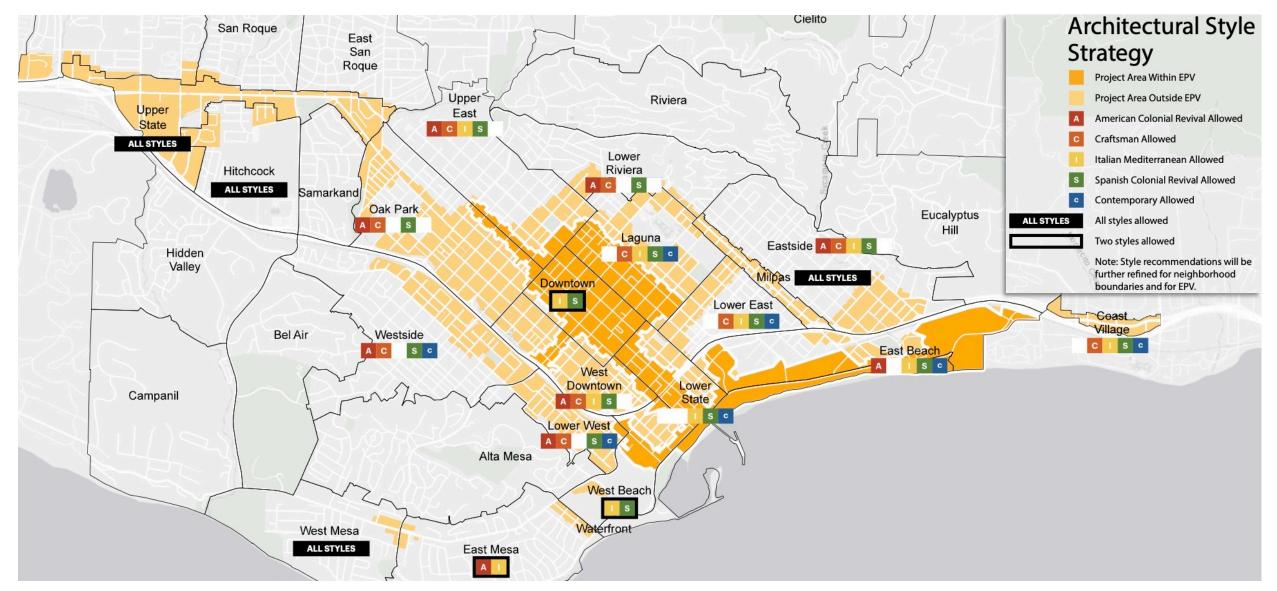
# Architectural Style Strategy

#### **Architectural Style Strategy Map**

#### **Style Sheets:**

American Colonial Revival
Craftsman
Italian Mediterranean
Spanish Colonial Revival
Contemporary/Industrial

### Architectural Style Strategy Map



#### Style Sheet: American Colonial Revival

#### **Defining Features**

- Simple massing with rectilinear main body forms
- Classically-proportioned cornices and eaves
- Classically-inspired porches with vertically-proportioned turned or square columns, architecturally correct entablatures and pediments
- Wide, rectangular windows with true or simulated divided lights, trim, and occasional shutters
- Wood lap siding

Note:

Defining features listed aren't comprehensive.



**General Example** 

### Style Sheet: American Colonial Revival



1 1/2-Story Example



1 1/2-Story Example



2-Story Example

#### Style Sheet: Craftsman

#### **Defining Features**

- Low-pitched roofs with deep eaves and exposed rafter tails, and rakes supported by brackets
- Horizontally proportioned openings made from ganged vertical windows
- Asymmetrical composition with wall plane broken by projecting gable ends, and projecting and/or recessed elements
- Square and/or tapered porch columns with short and/or wide proportions
- 1/2 story elements including wide dormers made from ganged windows and accent dormers with gable end roofs

Note:

Defining features listed aren't comprehensive.



**General Example** 

### Style Sheet: Craftsman



1-Story Example



2-Story Example



1 1/2-Story Example



2-Story Example



2-Story Example



2-Story Example

#### Style Sheet: Italian Mediterranean

#### **Defining Features**

- Low-pitched hipped roofs clad in red tile with boxed eaves, often bracketed
- Flat, rectilinear wall plane with vertically proportioned punched openings without trim
- Stucco as primary facade material with stucco, wood, or steel attached elements
- Formal and/or symmetrical composition of doors and windows
- Classical columns and pilasters accentuate entrances and openings



Defining features listed aren't comprehensive.



**General Example** 

### Style Sheet: Italian Mediterranean







**4-Story Example** 



**5-Story Example** 

#### Style Sheet: Spanish Colonial Revival

#### **Defining Features**

- Low-pitched gabled or hipped roofs clad in red tile with open eaves
- Flat, rectilinear wall plane with vertically proportioned punched openings without trim
- Stucco as primary facade material with stucco, wood, or steel attached elements, and decorative tiling at surrounds and stairs
- Minimal/simple eave and cornice details
- Ornamental chimneys and vents





**General Example** 

### Style Sheet: Spanish Colonial Revival







1-Story Example

2-Story Example

2- to 3-Story Example

### Style Sheet: Spanish Colonial Revival



2- to 3-Story Example



2- to 3-Story Example



**3-Story Example** 



**3-Story Example** 



**3-Story Example** 



3- to 4-Story Example

#### Style Sheet: Contemporary/Industrial

#### **Defining Features**

- Flat roof forms with simple coping detail
- Flat, rectilinear wall plane with rectalinear punched openings without trim
- Stucco and panelized facade materials, with wood or steel attached elements
- Limited material and color palette arranged by ground floor and above floors, or by changing wall planes



Defining features listed aren't comprehensive.



**General Example** 

### Style Sheet: Contemporary/Industrial







**1-Story Example** 

**1-Story Example** 

2-Story Example

### Style Sheet: Contemporary/Industrial



2-Story Example



2- to 3-Story Example



2- to 3-Story Example



3-Story Example

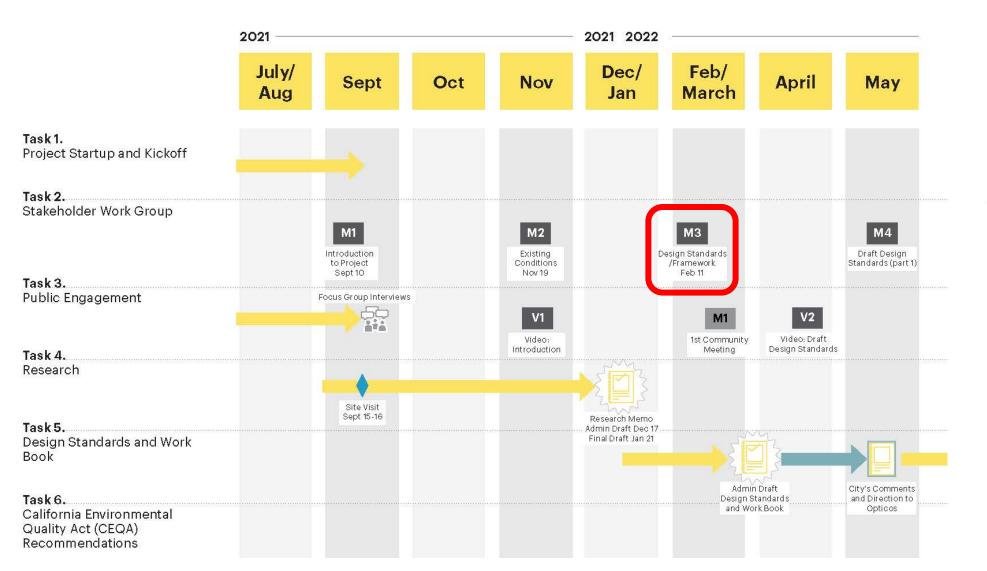


2- to 3-Story Example



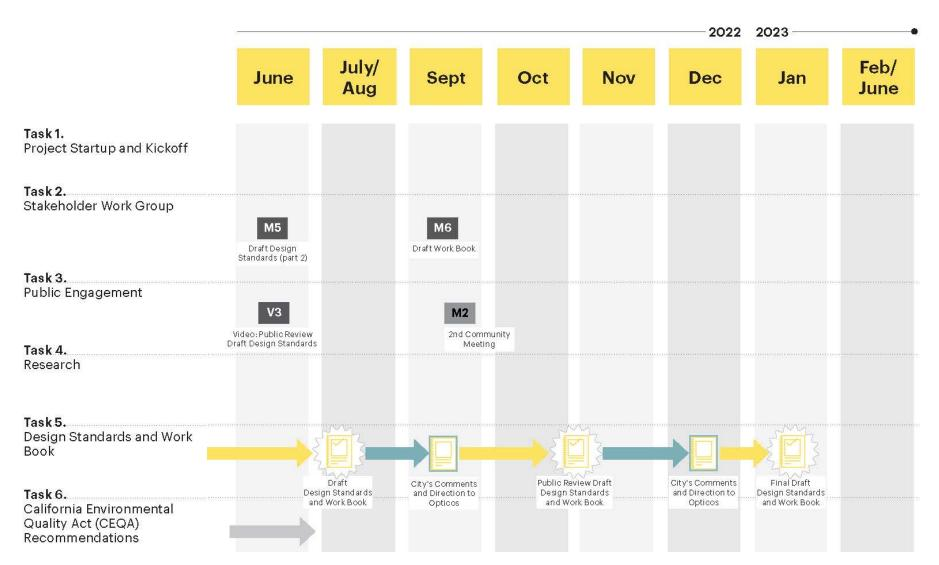
**4-Story Example** 

#### Project and Schedule Overview





#### Project and Schedule Overview





### Next Work Group Meeting

**Meeting 1:** Introduction to the Project

Meeting 2: Existing Conditions Summary

Meeting 3: Design Standards Framework Approach

Meetings 4, 5, & 6: Draft Design Standards

#### Public Comment

# How to Make An Oral Public Comment

- To indicate that you would like to make a public comment, click the "Raise / Lower Your Hand" icon in the Control Panel
- The Organizer will notify you when it is your turn to speak
- You will have two minutes to speak





Indicates a "Raised Hand"

# Adjourn Meeting

**Questions:** Rosie Dyste, Project Planner

SBDS@SantaBarbaraCA.gov

Webpage:

https://www.santabarbaraca.gov/services/planning/mpe/rmuod/default.asp

**Thank You!**