SANTA BARBARA AIRPORT PASSENGER COUNT 2015

April

Date	Frontier	Alaska	United	US Airways	Monthly Total	Prior Year Month Total	M-T-M % Change	Current Y-T-D	Prior Y-T-D	Y-T-Y % Change
Jan '15	774	6,702	26,792	11,910	46,178	55,868	-17.3%	46,178	55,868	-17.3%
Feb '15	0	6,858	24,258	11,684	42,800	49,850	-14.1%	88,978	105,718	-15.8%
Mar '15	0	7,697	25,149	16,486	49,332	61,952	-20.4%	138,310	167,670	-17.5%
Apr '15	0	7,405	28,487	15,424	51,316	52,130	-1.6%	189,626	219,800	-13.7%
May '15	0	0	0	0	0	54,876	na	0	274,676	na
Jun '15	0	0	0	0	0	56,187	na	0	330,863	na
July '15	0	0	0	0	0	57,549	na	0	388,412	na
Aug '15	0	0	0	0	0	57,585	na	0	445,997	na
Sep '15	0	0	0	0	0	55,665	na	0	501,662	na
Oct '15	0	0	0	0	0	58,672	na	0	560,334	na
Nov '15	0	0	0	0	0	51,632	na	0	611,966	na
Dec '15	0	0	0	0	0	50,695	na	0	662,661	na
	774	28,662	104,686	55,504	189,626					

Legend for Chart: Y-T-D = Year-To-Date Y-T-Y = Year-To-Year

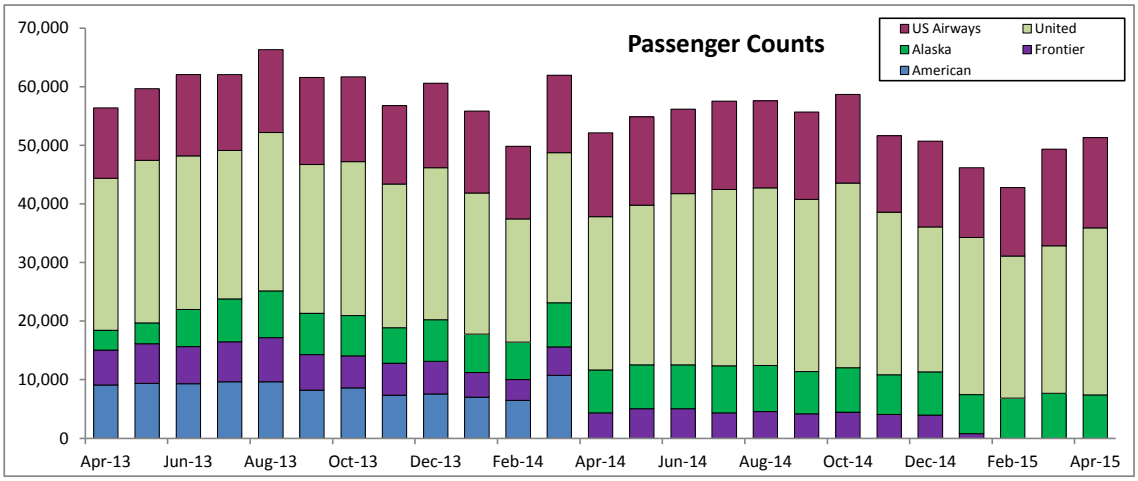

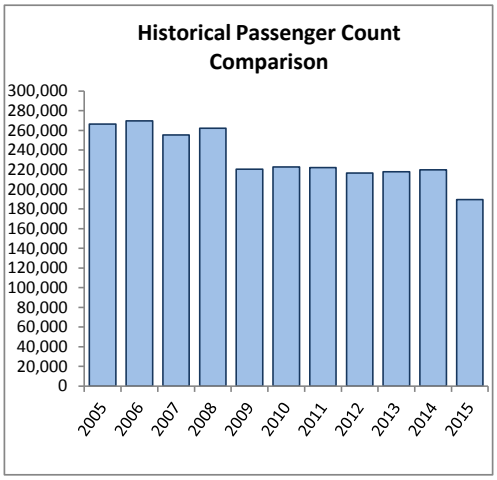

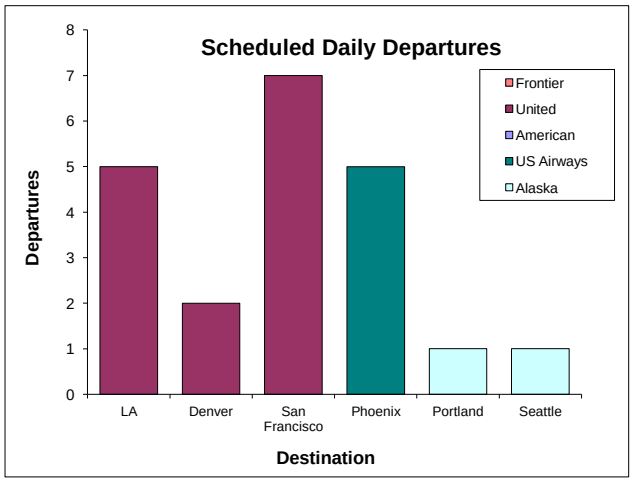

April **Total Departures 21**

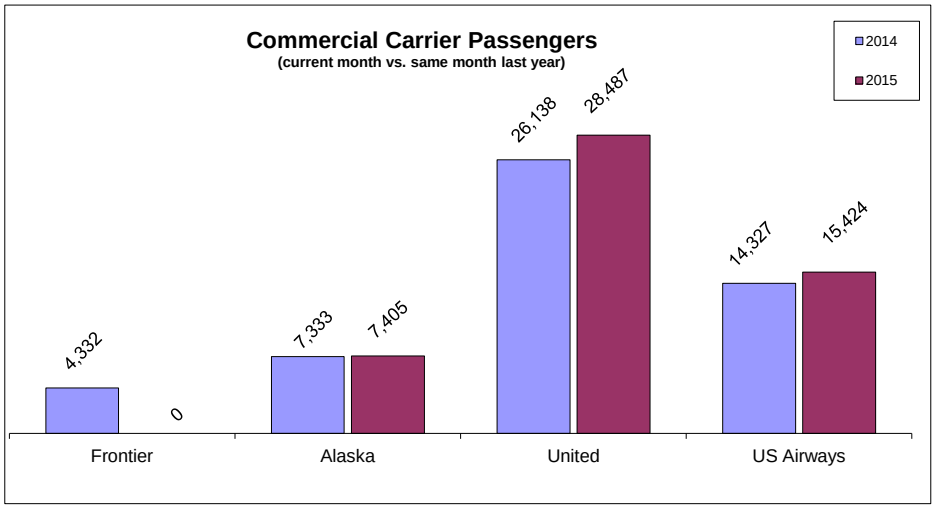

Percentage Change (current month vs. same month last year)	
Frontier	-100%
Alaska	1%
United	9%
US Airways	8%

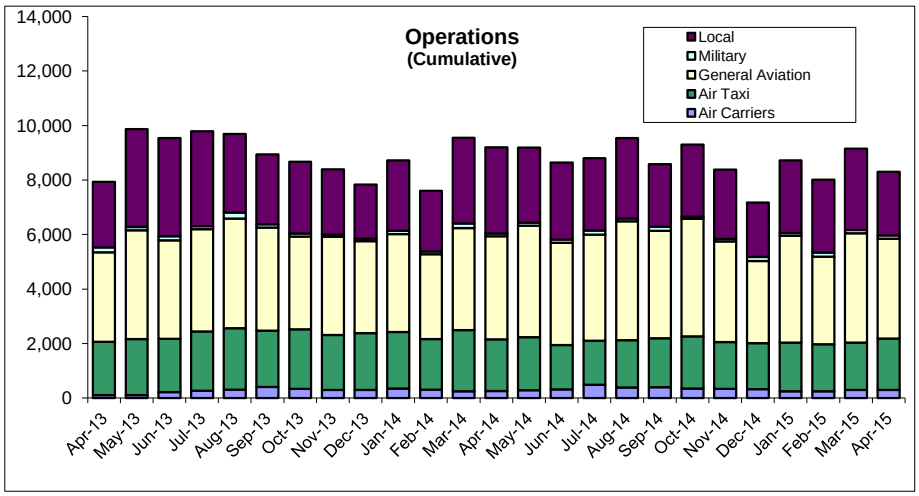
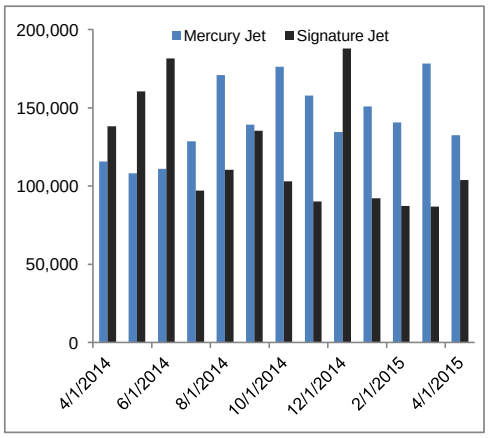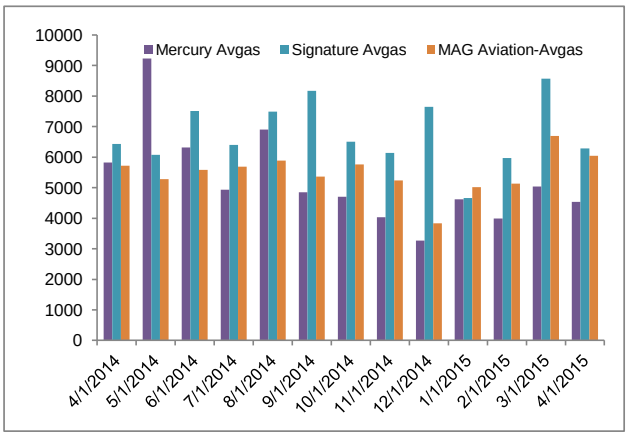
Operations Percentage Change (current month vs. same month last year)	
Local	-26%
Military	33%
General Aviation	-3%
Air Taxi	0%
Air Carrier	14%
Total	**-10%**